

FAA AT-CTI Program

CPC Analysis: Success of CTI New Hires Compared to All Hiring Sources

Prepared by:

Terry L. Craft
Federal Aviation Administration
ATO Safety and Technical Training
Office of External Training Initiatives
CTI Program Office
950 L'Enfant Plaza
Washington, DC

March 4, 2012

Case 1:16-cv-02227-DLF

Table of Contents

Executive Overview	1
Introduction	5
Hiring Data for FY 2006	9
Hiring Data for FY 2006-2007	13
Hiring Data for FY 2006-2008	17
Hiring Data for FY 2006-2009	21
Hiring Data for FY 2006-2010	25
Appendix 1 National Training Database Information	
Appendix 2 Full Data Set Used in Analysis	

Executive Overview

Case 1:16-cv-02227-DLF Document 139-13 Filed 09/10/21 Page 3 of 30 In an effort to address the question: "How does the wash-out rates for *Controller Training Initiative* (CTI) applicants compare to other hires?" and "What is the FAA doing to ensure better performance of CTI graduates?" A detailed analysis was conducted to provide an objective data based analysis of the success of the graduates of the FAA CTI Program who enter "facility training". This report is divided into "aggregate years". This report and analysis captures all "new hires" from FY2006-FY2010.

Because the "training program" for an Air Traffic Control Specialists (ATCS) typically covers multiple years, the data has been broken down in a "aggregate years to demonstrate how the length of time in training affects the date derived and subsequent conclusions. The more time elapsed from hire date, the more meaningful the numbers and rates become.

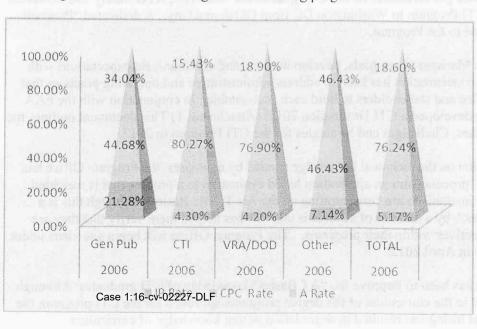
The time periods used for analysis and observations include "New Hires" hired in:

- FY 2006
- FY 2006-07
- FY 2006-08
- FY 2006-09
- FY 2006-10

Additionally, due to the length of training, "Certified Professional Controllers", (CPC) rate, the rate of those from each hiring source that ultimately become CPC's, able to work position with general supervision is a better measure of the number of controllers we can expect from a given hiring source. Use of "attrition" for short periods of time with a large number of controllers "in progress" only accounts for those who leave the training program early in the process.

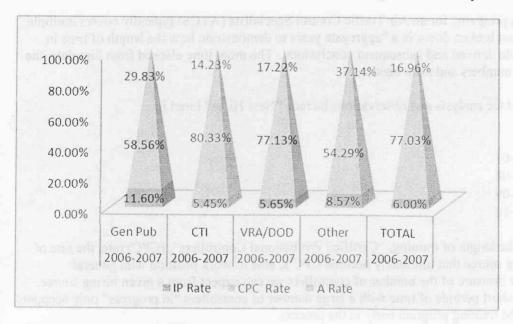
A review of aggregate time periods since FY 2006 that have greater than a 90% "final disposition", the combination of CPC certification and attrition rate demonstrates that the CTI Program in its current format provides the same or greater number of CPC certifications as the VRA Program and more than 50% greater than the GP hires.

In FY 2006, 94.8% of **all** new hires have either attained CPC certification or are no longer in the controller training program. The "class of 2006", in total, attained CPC status at a rate of 76.24%, 5% are in training, and 18.6% are no longer in the training program.



CTI "new hires" attained CPC status at a rate of 84.57%. VRA's at a rate of 76.9%; while GP hires attained CPC at nearly half the rate, 44.68%.

CTI hires attained the CPC status in an average of 2.64, .5 years sooner than the General Public (GP). VRA hires attained CPC status 1.2 years less than the GP hires. CTI and GP hires were assigned, in general to the same level of facility while VRA's were assigned to a facility .5 level(s) lower.



The combined "class of 2006-07" attained CPC statuses at a rate of 77.03%, 6% are in training, and 16.96% are no longer in the training program CTI "new hires" attained CPC status at a rate of 80.33%. VRA new hires at a rate of 77.13%; and General Public 58.56%.

CTI hires attained the CPC status an average of 2.23 years, .5 years sooner than the general public. VRA's attained CPC status .88 years sooner than GP. CTI and VRA hires were assigned to an average ATC-10 facility GP hires ATC-11

In an effort to "ensure better performance of the CTI graduates" the FAA, ATO Safety and Technical Training, has moved the CTI Program to Washington DC from Oklahoma City. A dedicated "Program Manager" has been assigned to the Program.

This move has allowed the Manager to set goals, develop metrics, and communicate expectations with stakeholders. The primary concentration has been to address administrative and operating practices that will allow the Program office and stakeholders to hold each accountable. In conjunction with the FAA Destination 2025, we have developed a CTI Destination 2012. (Attachment 1) This document outlines the Aspirations, Goals, Outcomes, Challenges and Strategies for the CTI Program in 2012.

To encourage a concentration on the technical knowledge needed by new hires, the Program Office has revamped the "Evaluation" process from an application based evaluation to a process that is weighted more towards ensuring the institutions are concentrating on the Air Traffic Basics. Although this is a "self-evaluation" the feedback by a number of schools is that this has helped them verify that they are indeed teaching all the objectives within their programs. The Program Office will begin site visits under the new evaluation process in April 2012.

The primary concentration has been to improve the "AT Basics" knowledge of CTI graduates. Although this information is included in the curriculum of the degree programs approved for the CTI program, the gap between graduation and hiring has resulted in degradation of that knowledge of curriculum.

Partnering with the CTI colleges and universities the Program office has developed an "Air Traffic Basics" study Guide, and will share partner created mobile applications that emphasize aircraft recognition and AT Basics for graduates to remain proficient.

The CTI Program Office has increased communications by holding monthly telcons that where metrics, best practices and information are shared by stakeholders. Additionally the annual "Best Practices" conference was revamped to allow the stakeholders share teaching, instruction, and processes that are unique to the field. The response has been overwhelmingly positive.

In an effort familiarize CTI Institutions with FAA Training and processes, there will be an "Open House" at the FAA Academy on April 3-4 which will include observation and tours of the controller training program.

Finally, as part of the Independent Review Panel recommendations, a team led by the CTI Program Manager is working on enhancing the selection criteria for CTI graduates. Recommendations are in draft form and may include additional areas that will ensure more technically knowledgeable candidates for selection.

Partnering with the CTI colleges and universities the Program office has developed as "Air Traffic Busics" study Guide, and will share paytner crossed mobile applications that emphasize nitoral! recognition and AT Basics for graduates to remain proficient.

The CTI Program Office has increased communications by holding monthly telecons that where motries best practices and information are shared by stakeholders. Additionally the annual "licet Practices" conference was revemped to allow the stakeholders share leading, justification, and processes that are unique to the field. The remonse has been overwhelmingly positive.

In an effort familiarize CTI Institutions with FAA Training and processes, there will be an "Open House at the FAA Academy on April 3-4 which will include observation and tours of the controller training program.

*inally, as part of the Independent Review Panel recommendations, a team led by the CTI Program **
Manager is working on enhancing the selection criteria for CTI graduates. Recommendations are in druft form and may include additional areas that will ensure more technically knowledgeable candidates for selection.

Introduction

The following information is applicable to the data analysis and is uniform for all years analyzed.

DATA SOURCE

The data sources used for this analysis is from the National Training Database for all "New Hires" from FY 2006-2010. The NTD is the official repository for controller certification training.

For the purposes of this report, any new hire that did not successfully complete CPC status at the facility for which they were hired was considered "unsuccessful". This includes the following categories:

- Employee Requested Reassignment (ERR): The ERR process was used extensively by the higher level facilities, for those employees who did not meet the transfer requirements outlined in the CBA. To maintain employees that the ATM believed would be successful at a lower level facility.
- Training Failure: Normally this status is used to designate a new hire who has certified on the number of positions which would allow them to transfer to a lower level facility.
- Resignations: The employee resigned prior to certification. It is assumed that this was prompted by the belief that they will not be able to certify.
- Hardships
- Terminations: This status is usually reserved for management who has determined that the developmental will not be successful in certification and they did not meet the requirements for transfer under the Collective Bargaining Agreement (CBA), or ERR process.
- Medical Termination: Indicates that a developmental either developed, or it was determined after hire that they did not qualify for a medical clearance necessary for an ATCS.

More information about the available data in the NTD can be found in Appendix 1

FACILITY LEVEL ASSIGNMENT

ATC Facility levels are based on traffic volume and complexity level as measured by the "Traffic Count Index" For more information on Air Traffic Facility Levels see FAAO 7210.57 and Appendix A to the FAA NATCA CBA 2008. A sample of facilities and associated ATC-Levels:

ATC-11

Boston TRACON Minneapolis TRACON Las Vegas TRACON New York LaGuardia Air Traffic Control Tower

ATC-10

Kennedy (JFK)Airport Air Traffic Control Tower San Francisco Air Traffic Control Tower Washington National Air Traffic Control Tower

ATC-9

Memphis Air Traffic Control Tower
Palm Beach Combined Approach Control and Air Traffic Control Tower
Nashville Combined Approach Control and Air Traffic Control Tower
Pittsburg Combined Approach Control and Air Traffic Control Tower

ATC-8

Anchorage Air Traffic Control Tower Oakland Air Traffic Control Tower Boeing Field Air Traffic Control Tower

ATC-7

Allentown Combined Approach Control and Air Traffic Control Tower Albany Combined Approach Control and Air Traffic Control Tower Burbank Air Traffic Control Tower San Jose Air Traffic Control Tower Knoxville Combined Approach Control and Air Traffic Control Tower

FIELD FACILITY TRAINING (FIRST FACILITY)

The "new hire", after attending, and successfully completing the required courses at the FAA Academy moves to their facility for facility specific classroom and on the job training (OJT). The requirements for facility training are outlined in FAAO 3120.4.

Hiring Sources

For this report, all new hires were grouped into "sources" that were consummate with the requirements for the announcement.

General Public: An applicant that meets the minimum requirements below.

Note: The FAA is aware that most CTI students who were eligible also applied under this announcement. We cannot determine at this time how many candidates were eligible under both announcements because HR does not track multiple applications to distinct announcements.

Qualifications Required: Prior experience or training in air traffic control is not required. An applicant can for this position on the basis of work experience, college education, or a combination of both.

To qualify based on work experience, interested individuals must document three years of progressively responsible full-time (40 hours per week) experience that demonstrates the potential for learning.

To qualify based upon education; applicants must document a full 4-year course of study leading to a bachelor's degree and include semester/quarter college hours. Schools must be accredited by an accrediting institution recognized by the U.S. Department of Education.

VRA: This category is a combination of Department of Defense Controller (DoD), VRA and Retired Military Controller (RMC). VRA's make up the overwhelming majority if the applicants.

Qualifications Required: Applicants must possess 52 consecutive weeks of qualifying air traffic control experience in a civilian or military air traffic control facility which demonstrates possession of the knowledge, skills and abilities required to perform the level of work. This experience must have provided a comprehensive knowledge of the laws, rules, regulations and procedures governing the movement of air traffic; knowledge of aircraft separation standards and control techniques; and the ability to apply them properly, often under conditions of great stress. The 52 consecutive weeks of experience cannot include any FAA Academy time, as this is not considered "live" air traffic. Examples of non-qualifying air traffic control experience include: a) Military Flight Following experience b) Military Ground Control Approach c) Ship-based air traffic control experience d) Tactical Air Traffic Control e) Radar Final Controller f) Air Operations g) Flight Planning h) Flight Data.

The following veterans are eligible for a VRA appointment:

- a) A veteran who is in receipt of a campaign badge for service during a war or in a campaign or expedition; or
- b) A veteran who is disabled; or
- c) A veteran who is in receipt of an Armed Forces Service Medal for participation in a military operation; or
- d) A veteran who was recently separated (Recently separated veteran are defined as those who have separated from active service within the last three years.)

In addition to meeting the criteria above, eligible veterans must have been separated under honorable conditions

CTI: Graduates of the FAA Air Traffic Collegiate Training Initiative

Qualifications Required: Applicants must have successfully completed all program requirements for graduation from an FAA approved CTI College or University and receive a passing score on the Air Traffic Selection & Training (AT-SAT) test.

Other: Other includes a number of categories that are classified as "New Hires"

- Flight Service Transfer
- Federal Contract Tower
- PATCO Rehire
- Former Controller Reinstated

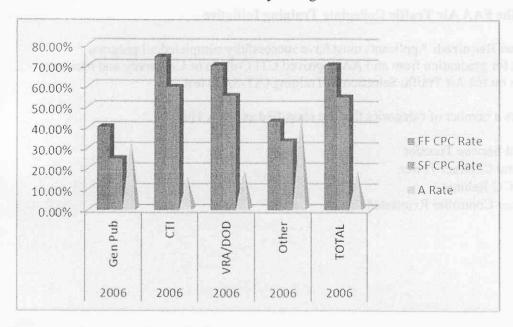
FINDINGS FOR HIRING IN 2006 94.8 % CPC or Attrition Out of Training

94.8% of all new hires in FY 2006 have either attained CPC status, or are no longer in air traffic control training. 5.17% remain in training.

First Facility

There were a total of 968 "new hires" in FY06 that entered training at an air traffic control facility. 70% of new hires attained CPC status at the first facility to which they were assigned. CTI hires attained CPC status at a rate of 74.2%, followed by VRA at 70.1%; "Other" at 42.9% and General Public at a rate of 40.4%.

CTI and VRA attained CPC status at nearly 84% greater rate than General Public and "other" new hires.



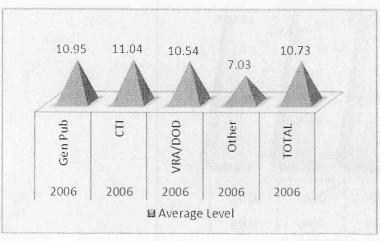
There were a total of 168 new hires that were not successful in achieving CPC status at their first facility and were either terminated, resigned from their position, or were assigned to another non-controller position.

Second Facility

There were 110 "Developmentals" who were not successful in their "First Facility" that were offered opportunity to continue the air traffic control training program, normally at lower level, less complex facility. 54.6% of those that transferred to a second facility successfully attained the designation of Certified Professional Controller (CPC). 34.6% are designated as "in progress"

CTI hires attained CPC status, at the second facility, at a rate of 59.6%, followed by VRA at 55.3%, "Other" at 33.3% and General Public at a rate of 25%.

There were a total of 12 new hires that were not successful in achieving CPC status at their second facility, Of these, 6 were either terminated, resigned from their position, or were assigned to another non-controller position, 6 transferred to a third facility.



FACILITY LEVEL ASSIGNMENT

The average "ATC level" for facilities that the new hires were assigned to was 10.73.

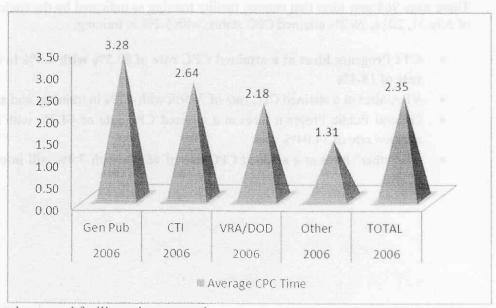
CTI, and General Public averaged a low level ATC-11, VRA's a mid-level ATC-10 and "others" an ATC 7.

Examples of facilities for ATC levels can be found in the "Introduction""

TIME TO CPC

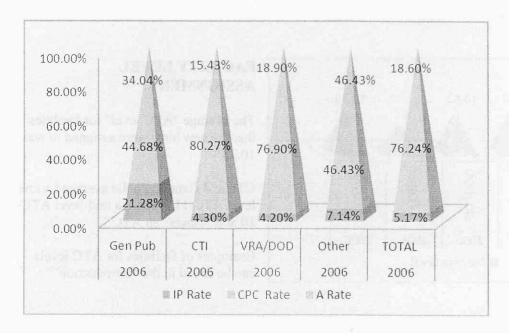
Another metric commonly used is the time to CPC. This time is measured from the time the "Developmental" enters "facility" training until they certify at the facility. The numbers represented include CPC in general whether at the first or second facility. If a "developmental" did not

certify in the first



facility, the time to CPC at the second facility only was used.

General Public hires took on average 3.8 years to attain CPC status, CTI, 2.6 and VRA 2.2 years.



There were 968 new hires that entered facility training as indicated by the National Training Database. As of July 31, 2011, 76.2% attained CPC status; with 5.2% in training.

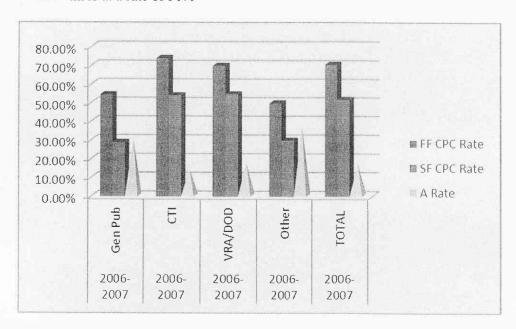
- CTI Program hires at a attained CPC rate of 80.3% with 4.3% in training, and an attrition rate of 15.4%
- VRA hires at a attained CPC rate of 76.9% with 4.2% in training, and an attrition rate of 18.9%
- General Public Program hires at a attained CPC rate of 44.7% with 21.3% still in training, an attrition rate of 34.04%
- All "other" hires at a attained CPC rate of 46.4% with 7.4% still in training, an attrition rate of 46.4%

FINDINGS FOR HIRING IN 2006 -2007 94 % CPC or Attrition Out of Training

94% of all new hires in FY 2006 have either attained CPC status, or are no longer in air traffic control training. 5.17% remain in training.

First Facility

There were a total of 2765 "new hires" in FY06 and FY07 combined that entered training at an air traffic control facility. 70.8% of new hires attained CPC status at the first facility to which they were assigned. CTI hires attained CPC status at a rate of 74.2%, followed by VRA at 70.1%; General Public 54.7%., and "Other" hires at a rate of 50%



There were a total of 333 (15.2%) new hires that were not successful in achieving CPC status at their first facility and were either terminated, resigned from their position, or were assigned to another non-controller position.

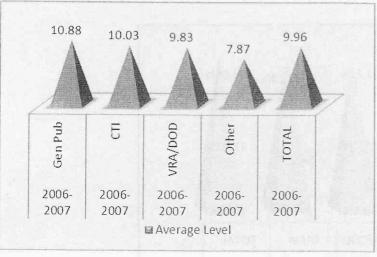
Second Facility

There were 110 (12.1%) "Developmentals" who were not successful in their "First Facility" that were offered opportunity to continue the air traffic control training program, normally at lower level, less complex facility. 52% of those that transferred to a second facility successfully attained the designation of Certified Professional Controller (CPC). 32.7% are designated as "in progress"

VRA hires attained CPC status, at the second facility, at a rate of 54.9%; followed by CTI at 54.2%, "Other" at 30% and General Public at a rate of 29.2%.

There were a total of 51 new hires that were not successful in achieving CPC status at their second facility, Of these, 29 were either terminated, resigned from their position, or were assigned to another non-controller position, 22 transferred to a third facility.

Case 1:16-cv-02227-DLF Document 139-13 Filed 09/10/21 Page 14 of 30

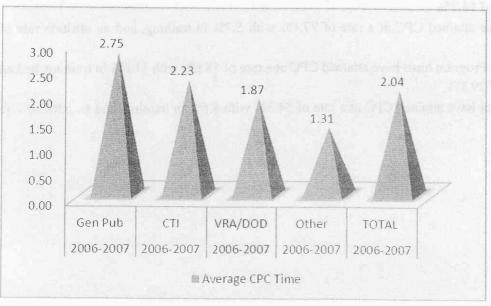


FACILITY LEVEL ASSIGNMENT

The average "ATC level" for facilities that the new hires were assigned to was 10

General Public averaged a high level ATC-10, CTI and VRA's a low -level ATC-10 and "others" a high level ATC 7.

Examples of facilities for ATC levels can be found in the "Introduction"



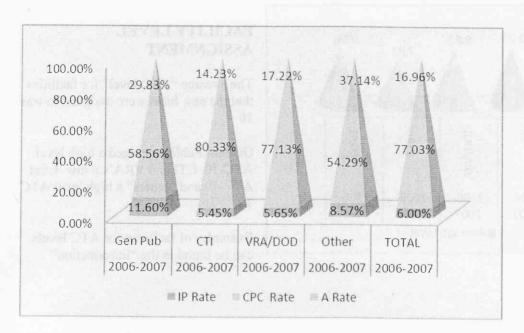
TIME TO CPC Another metric

commonly used is the time to CPC. This time is measured from the time the "Developmental" enters "facility" training until they certify at the facility. The numbers represented include CPC in general whether at the first or second facility.

If a "developmental" did not certify in the first facility, the time to CPC at the second facility only was used.

General Public hires took on average 2.8 years to attain CPC status, CTI, 2.2 and VRA 1.9 years.

CPC STATUS AND ATTRITION OF ALL NEW HIRES



There were 2,765 new hires that entered facility training as indicated by the National Training Database. As of July 31, 2011, 77% attained CPC status with 6.% in training.

- CTI Program hires in 2006 attained CPC rate of 80.3% with 5.5% in training, and an attrition rate of 14.2%
- VRA hires have attained CPC at a rate of 77.1% with 5.7% in training, and an attrition rate of 17.2%
- General Public Program hires have attained CPC at a rate of 58.6% with 11.6% in training, and an attrition rate of 29.8%
- All "other" hires have attained CPC at a rate of 54.3% with 8.6% in training, and an attrition rate of 37.1%

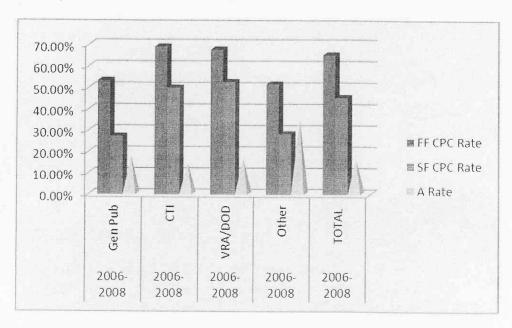
FINDINGS FOR HIRING IN 2006 -2008

87 % CPC or Attrition Out of Training

87% of all new hires in FY 2006 through 2008 have either attained CPC status, or are no longer in air traffic control training. 5.17% remain in training.

First Facility

There were a total of 4,801 "new hires" FY 2006 through 2008 combined that entered training at an air traffic control facility. 65.5% of new hires attained CPC status at the first facility to which they were assigned. CTI hires attained CPC status at a rate of 69.4%, followed by VRA at 64.3%; General Public 53.7%., and "Other" hires at a rate of 51.9%



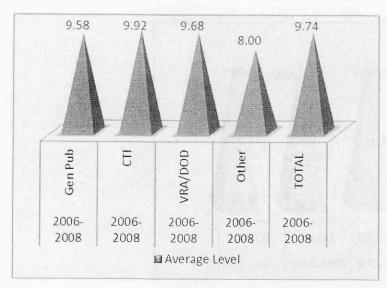
There were a total of 688 (14.3%) new hires that were not successful in achieving CPC status at their first facility and were either terminated, resigned from their position, or were assigned to another non-controller position.

Second Facility

There were 581 (12.1%) "Developmentals" who were not successful in their "First Facility" that were offered opportunity to continue the air traffic control training program, normally at lower level, less complex facility. 45.6% of those that transferred to a second facility successfully attained the designation of Certified Professional Controller (CPC). 40.3% are designated as "in progress"

VRA hires attained CPC status, at the second facility, at a rate of 52.9%; followed by CTI at 50.2%, "Other" at 45.6z and General Public at a rate of 27.6%.

There were a total of 82 new hires that were not successful in achieving CPC status at their second facility, Of these, 43 were either terminated, resigned from their position, or were assigned to another non-controller position, 39 transferred to a third facility.

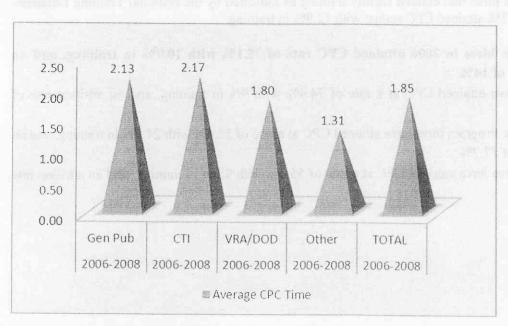


FACILITY LEVEL ASSIGNMENT

The average "ATC level" for facilities that the new hires were assigned to was: 9.8

CTI averaged a high level ATC-9 or low ATC-10, General Public and VRA's a mid-level ATC-9 "others" a low level ATC 8.

Examples of facilities for ATC levels can be found in the "Introduction"



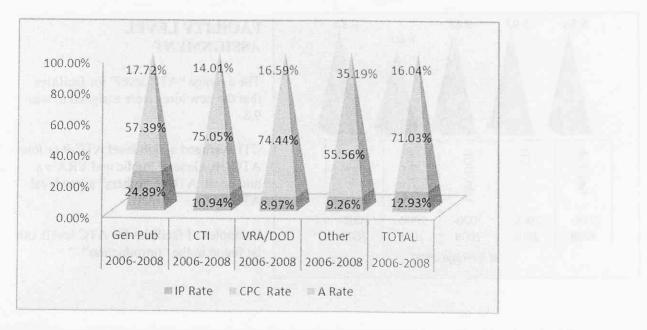
TIME TO CPC

Another metric commonly used is the time to CPC. This time is measured from the time the "Developmental" enters "facility" training until they certify at the facility. The numbers represented include CPC in general whether at the first or second facility.

If a "developmental" did not certify in the first facility, the time to CPC at the second facility only was used.

General Public hires took on average 2.1 years to attain CPC status, CTI, 2.2 and VRA 1.8 years.





There were 4,801 new hires that entered facility training as indicated by the National Training Database. As of July 31, 2011, 71% attained CPC status; with 12.9% in training.

- CTI Program hires in 2006 attained CPC rate of 75.1% with 10.9% in training, and an attrition rate of 14%
- VRA hires have attained CPC at a rate of 74.4% with 9% in training, and an attrition rate of 16.6%
- General Public Program hires have attained CPC at a rate of 57.4% with 24.9% in training, and an attrition rate of 17.7%
- All "other" hires have attained CPC at a rate of 55.6% with 9.3% in training, and an attrition rate of 35.2%

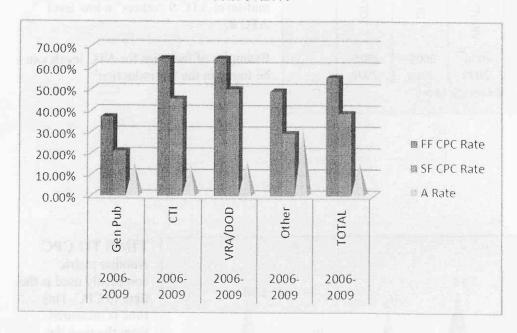
FINDINGS FOR HIRING IN 2006 -2009

75 % CPC or Attrition Out of Training

75% of all new hires in FY 2006 through 2009 have either attained CPC status, or are no longer in air traffic control training. 5.17% remain in training.

First Facility

There were a total of 6,385 "new hires" FY 2006 through 2009 combined that entered training at an air traffic control facility. 55.5% of new hires attained CPC status at the first facility to which they were assigned. **CTI hires attained CPC status at a rate of 64.5%**, followed by VRA at 64.3%, "Other" hires at a rate of 55.5% and General Public 37.27%



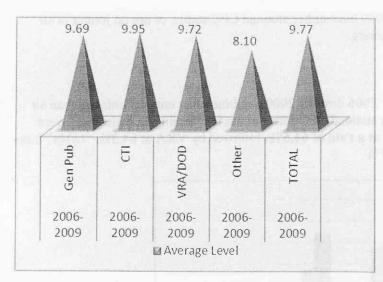
There were a total of 854 (13.4%) new hires that were not successful in achieving CPC status at their first facility and were either terminated, resigned from their position, or were assigned to another non-controller position.

Second Facility

There were 749 (11.7%) "Developmentals" who were not successful in their "First Facility" that were offered opportunity to continue the air traffic control training program, normally at lower level, less complex facility. 38.7% of those that transferred to a second facility successfully attained the designation of Certified Professional Controller (CPC). 46.7% are designated as "in progress"

VRA hires attained CPC status, at the second facility, at a rate of 50.2%; followed by CTI at 45.8%, "Other" at 29.4% and General Public at a rate of 21.2%.

There were a total of 109 new hires that were not successful in achieving CPC status at their second facility, Of these, 51 were either terminated, resigned from their position, or were assigned to another non-controller position, 58 transferred to a third facility.

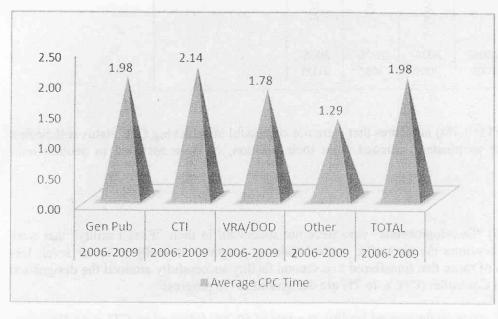


FACILITY LEVEL ASSIGNMENT

The average "ATC level" for facilities that the new hires were assigned to was an ATC-9.8

CTI averaged a high level ATC-9 or low ATC-10, General Public and VRA's a mid-level ATC-9 "others" a low level ATC 8.

Examples of facilities for ATC levels can be found in the "Introduction"



TIME TO CPC

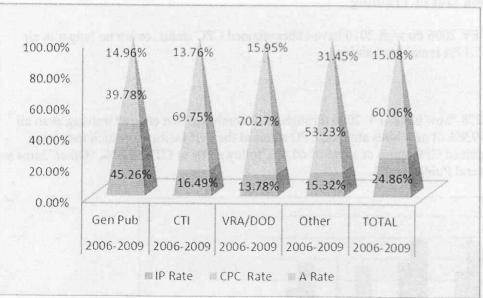
Another metric commonly used is the time to CPC. This time is measured from the time the "Developmental" enters "facility" training until they certify at the facility. The numbers represented include CPC in general whether at the first or second facility.

If a "developmental"

did not certify in the first facility, the time to CPC at the second facility only was used.

General Public hires took on average 2. years to attain CPC status, CTI, 2.1 and VRA 1.8 years.

CPC STATUS AND ATTRITION OF ALL NEW HIRES Case 1:16-cv-02227-DLF Document 139-13 Filed 09/10/21 Page 21 of 30



There were 6,385 new hires that entered facility training as indicated by the National Training Database. As of July 31, 2011, 60.6% have attained CPC status; with 12.9% in training.

- CTI Program hires have attained CPC at a rate of 69.8% with 16.5% in training, and an attrition rate of 13.8%
- VRA have attained CPC at a rate of 70.3% with 13.8 in training, and an attrition rate of 16%
- General Public Program hires have attained CPC at a rate of 37.8% with 45.3% in training, and an attrition rate of 15%
- All "other" hires have attained CPC at a rate of 53.2% with 15.3% in training, and an attrition rate of 31.5%

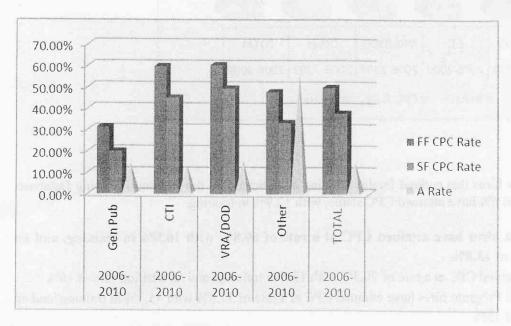
FINDINGS FOR HIRING IN 2006 -2010

68 % CPC or Attrition Out of Training

68% of all new hires in FY 2006 through 2010 have either attained CPC status, or are no longer in air traffic control training. 5.17% remain in training.

First Facility

There were a total of 7,278 "new hires" FY 2006 through 2010 combined that entered training at an air traffic control facility. 49.9% of new hires attained CPC status at the first facility to which they were assigned. VRA hires attained CPC status at a rate of 60.4%, followed by at CTI 59.8%, "Other" hires at a rate of 47.9% and General Public 31.4%



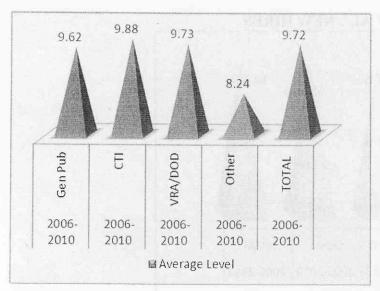
There were a total of 928 (12.8%) new hires that were not successful in achieving CPC status at their first facility and were either terminated, resigned from their position, or were assigned to another non-controller position.

Second Facility

There were 776 (10.6%) "Developmentals" who were not successful in their "First Facility" that were offered opportunity to continue the air traffic control training program, normally at lower level, less complex facility. 37.8% of those that transferred to a second facility successfully attained the designation of Certified Professional Controller (CPC). 47.7% are designated as "in progress"

VRA hires attained CPC status, at the second facility, at a rate of 49.5%; followed by CTI at 45.1%, "Other" at 33.3% and General Public at a rate of 20%.

There were a total of 105 new hires that were not successful in achieving CPC status at their second facility, Of these, 43 were either terminated, resigned from their position, or were assigned to another non-controller position, 62 transferred to a third facility.

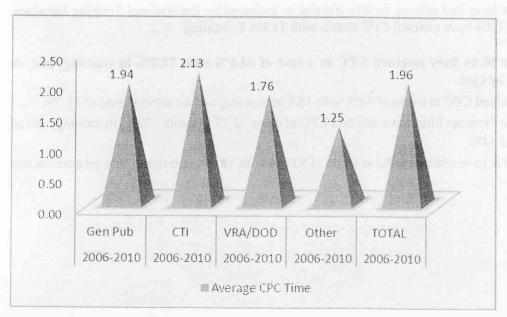


FACILITY LEVEL ASSIGNMENT

The average "ATC level" for facilities that the new hires were assigned to was an ATC- 9.7

CTI averaged a high level ATC-9 or low ATC-10, General Public and VRA's a midlevel ATC-9 "others" a low level ATC 8.

Examples of facilities for ATC levels can be found in the "Introduction"

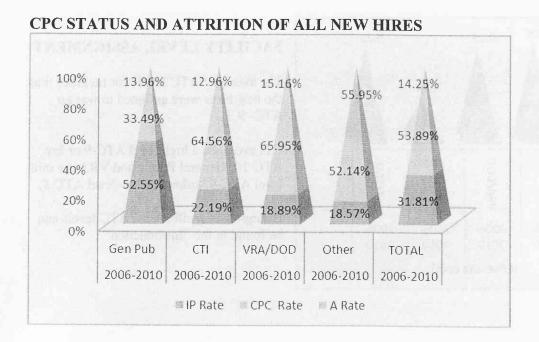


TIME TO CPC

Another metric commonly used is the time to CPC. This time is measured from the time the "Developmental" enters "facility" training until they certify at the facility. The numbers represented include CPC in general whether at the first or second facility.

If a "developmental" did not certify in the first facility, the time to CPC at the second facility only was used.

General Public hires took on average 1.9 years to attain CPC status, CTI, 2.1 and VRA 1.8 years.



There were 7,278 new hires that entered facility training as indicated by the National Training Database. As of July 31, 2011, 53.9% have attained CPC status; with 31.8% in training.

- CTI Program hires have attained CPC at a rate of 64.6% with 22.2% in training, and an attrition rate of 13%
- VRA have attained CPC at a rate of 66% with 18.9 in training, and an attrition rate of 15.2%
- General Public Program hires have attained CPC at a rate of 33.5% with 52.6% in training, and an attrition rate of 14%
- All "other" hires have attained CPC at a rate of 52.1% with 18.6% in training, and an attrition rate of 56%

ATTACHMENT 1

Destination 2012

Air Traffic Controller Training Initiative (AT-CTI) Program

Column Definitions

Hire Source: Announcement Hiring Source

Hires: Number of Hires from Source (Other includes: Reinstatements; PATCO Rehires; CTO; FSS; and FCT

Average Level: Average ATC Facility Level for group

FF CPC: Number of those who attained CPC at First Facility

FF CPC Rate: Rate of CPC attainment for First Facility

FF IP: Number of Developmentals " In Progress" at First Facility First Facility

FF IP Rate: Percentage of Developmentals "In Progress" at First Facility" FF CPC IP Rate: Percentage of those who have attained CPC or are in Progress at First Facility

F/R Rate: Percentage of total Developmentals that FAILED or RESIGNED F/R: Number of Developmentals that FAILED or RESIGNED form First Facility

Hire Source: Announcement Hiring Source

SF: Number of those who were assigned to a second facility Hires: Number of Hires from Source (Other includes: Reinstatements; PATCO Rehires; CTO; FSS; and FCT

SF Rate: Percentage of those who FAILED or RESIGNED that were assigned to a Second Facility

SF CPC Rate: Rate of CPC attainment for Second Facility SF CPC: Number of those who attained CPC at Second Facility

SF IP: Number of Developmentals "In Progress" at Second Facility

SF IP Rate: Percentage of Developmentals "In Progress" at Second Facility'

SF F/R: Number of Developmentals that FAILED or RESIGNED from Second Facility SF CPC IP Rate: Percentage of those who have attained CPC or are in Progress at Second Facility

SF F/R Rate: Percentage of total Developmentals that FAILED or RESIGNED from Second Facility

TRANS: Developmentals that transferred to a Third Facility or Data not complete

Attrition: Number of New Hires that are no longer in the ATC Training Program TRANS Rate: Rate of Developmentals in Second Facility Who Transferred to Third Facility or data incomplete

A Rate: Percentage of New Hires that are no longer in the ATC Training Program

IP Rate: Percentage of Developmentals that are in training

CPC Rate: Percentage of CPC's from Original Hires

Average CPC Time: Number of Years to attain CPC in First or Second Facility

Hire Source	Hires	Attrition	A Rate	ΙΡ	CPC and IP Rate	CPC Rate	Average CPC Time
2006-2007							
Gen Pub	181	54	29.83%	11.60%	70.17%	58.56%	2.75
CTI	1469	209	14.23%	5.45%	85.77%	80.33%	2.23
VRA	1045	180	17.22%	5.65%	82.78%	77.13%	1.87
Other	70	26	37.14%	8.57%	62.86%	54.29%	1.31
TOTAL	2765	469	16.96%	6.00%	83.04%	77.03%	2.04
2006							
Gen Pub	47	16	34.04%	21.28%	65.96%	44.68%	3.28
CTI	512	79	15.43%	4.30%	84.57%	80.27%	2.64
VRA	381	72	18.90%	4.20%	81.10%	76.90%	2.18
Other	28	13	46.43%	7.14%	53.57%	46.43%	1.31
TOTAL	968	180	18.60%	5.17%	81.40%	76.24%	2.35

							두 두						SF			SF				
		Average	뀨	FF CPC	뀨	FF IP	CPC/IP		F/R		SF	SF	CPC	SF-	SF IP	CPC/IP	SF	SF F/R		TRA
Hire Source	Hires	Level	CPC	Rate	70	Rate	Rate	F/R	Rate	SF	Rate	CPC	Rate	₽	Rate	Rate	F/R	Rate	TRANS	Rate
2006-2007		94.00%																		
Gen Pub	181	10.88	99	54.70%	10	5.52%	60.22%	48	26.52%	24	13.26%	7	29.17%	11	45.83%	75.00%	4	57.14%	2	8.33
CTI	1469	10.03	1090	74.20%	25	1.70%	75.90%	188	12.80%	166	11.30%	90	54.22%	55	33.13%	87.35%	12	13.33%	9	5.42
VRA	1045	9.83	733	70.14%	18	1.72%	71 87%	161	15.41%	133	12.73%	73	54.89%	41	30.83%	85.71%	10	13.70%	9	6.77
Other	70	7.87	35	50.00%	4	5.71%	55.71%	21	30.00%	10	14.29%	ω	30.00%	2	20.00%	50.00%	ω	100.00%	2	20.00
TOTAL	2765	9.96	1957	70.78%	57	2.06%	72.84%	418	15.12%	333	12.04%	173	51.95%	109	32.73%	84.68%	29	16.76%	22	6.61
2006		94.83%																		
Gen Pub	47	10.95	19	40.43%	თ	12.77%	53.19%	14	29.79%	00	17.02%	2	25.00%	4	50.00%	75.00%		50.00%		12.5
CTI	512	11.04	380	74.22%	ယ	0.59%	74.80%	77	15.04%	52	10.16%	<u>ა</u>	59.62%	19	36.54%	96.15%	_	3.23%	_	1.92
VRA	381	10.54	267	70.08%	2	0.52%	70.60%	65	17.06%	47	12.34%	26	55.32%	14	29.79%	85.11%	4	15.38%	ω	6.38
Other	28	7.03	12	42.86%	_	3.57%	46.43%	12	42.86%	ယ	10.71%	_	33.33%	_	33.33%	66.67%		0.00%	_	33.3
TOTAL	968	10.73	678	70.04%	12	1.24%	71.28%	168	17.36%	110	11.36%	60	54.55%	38	34.55%	89.09%	0	10.00%	O	5.45

TOTAL	Other	VRA	CT	Gen Pub	2006-2008	TOTAL	Other	VRA	CTI	Gen Pub	2006-2009	TOTAL	Other	VRA	CTI	Gen Puh	2006-2010	Hire Source	TOTAL	Other	VRA	Gen Pub	2006-2008	TOTAL	Other	VRA	CTI	Gen Pub	2006-2009	TOTAL	Other	VRA	CTI	Gen Pub	2006-2010	Hire Source
																		Hires	4801	108	1561	2212		6385	124	1749	2486	2026		7278	140	1900	2709	2529		Hires
4801	108	1561	2	920		6385	124	1749	2486	2026		7278	140	1900	2709	2529		Att	9.74	8 00	9.68	9.58	87.07%	9.77	8.10	9.72	9.95	9.69	75.14%	9.72	8.24	9.73	9.88	9.62	68.14%	Average Level
770	85	250	0 .	163		963	39	279	342	303		1037	45	288	351	27.2		Attrition	ω	+	+	493		3545	61		_	755		36	-	-	_	795		CPC
0 0	00 (4	0 0	0 0	ω		3	9	9	2	۵		7	Ġ	00	3 8	اند		A Rate	65.51%	51 85%	68.03%	53.59%		55.52%	49.19%	64.32%	64.52%	37.27%		49.86%	47.86%	60.42%	59.76%	31.44%		FF CPC Rate
16 04%	35 100/	16.50%		17 72%		15.08%	31.45%	15.95%	13.76%	14.96		14.25%	55.95%	15.16%	12.96%	12 0		W	387	50	80	156		1237	14	170	292	761		1945	21	285	480	1159		FR
%	0/	%	2,70	%		3%	5%	5%	5%	3%		5%	5%	5%	5%	70%		₽	8.06%	5 56%	5.12%	16.96%		19.37%	11.29%	9.72%	11.75%	37.56%		26.72%	15.00%	15.00%	17.72%	45.83%		FF IP Rate
12.93%	0.26%	10.94%	17.00	24 89%		24.86%	15,32%	13.78%	16.49%	45.26		31.81%	18.57%	18.89%	22.19%	77 77			73.57%	57 41%	73.16%	70.54%		74.89%	60.48%	74.04%	76.27%	74 83%		76.59%	62.86%	75.42%	77.48%	77.26%		CPC/IP Rate
%	%	%	700	200		8%	%	3%	%	3%		1%	7%	%	%6	20/		CPC	-	+	230	-	STATE OF	\vdash		-		269			34	255	+	317		F/R
83.96%	83.41%	85.99%	07.20/0	82 28%		84.92%	68.55%	84.05%	86.24%	85.04%		85.70%	70.71%	84.84%	86.75%	7070 38		CPC and IP	14.33%	29 63%	14.73%	15.65%		13.38%	25.81%	14.12%	12.31%	13 28%		12.75%	24.29%	13.42%	11.89%	12.53%		F/R Rate
						i						13				1000		CPC		-	189	-	100	\vdash	-	-	284	241		776	-	-	-	258		SF
74 03%	14.44%	75.05%	0/ 30.10	57 20		60.06%	53.23%	70.27%	69.75%	39.78%		53.89%	52.14%	65.95%	64.56%	22 40		Rate	12.10%	12 06%	12.11%	13.80%		11.73%	13.71%	11.84%		11 90%		10.66%	12.86%	11.16%	10.63%	10.20%		SF Rate
0/6	%	%	/0	0/		%	%	%	%	%		%	%	%	% %	0/		Av	265	-	100	-	THE REAL PROPERTY.	290	51	104	130	5.1		293	6	105	130	52		SF
1.31	1.80	2.17	N. 10	3		1.98	1.29	1.78	2.14	1.98	77	1.96	1.25	1.76	2 13			Average CPC Time	45.61%	28 570/	52 91%	27.56%		38.72%	29.41%	50.24%	45.77%	21 16%		37.76%	33.33%	49.53%	45.14%	20.16%		CPC Rate
																			234	+	60	-		350	57	71	118	156		370	S	-	_	170		IP SF-
																			40.28%	38 570/	31 75%	57.48%		46.73%	29.41%	34.30%	41.55%	20°C 730°C		47.68%	27.78%	34.91%	42.01%	65.89%		SF IP Rate
																			85.89%	E7 140/	84 66%	85.04%		85.45%	58.82%	84.54%	87.32%	%00% 28		85.44%	61.11%	84.43%	87.15%	86.05%		CPC/IP Rate
																			43	s =	3 6	9		51	4	18	17	13		43	4	200	9 i	12		SF F/R
																			16.23%	75 000/	15.70%	25.71%		17.59%	80.00%	17.31%	13.08%	22 520%		14.68%	66.67%	17.14%	6.92%	23.08%		SF F/R Rate
																			39	+	12	10		58	ω	14	19	22		62		15		24		TRA
(Cas	se 1	1:1	16-	·cv-()22:	27-	-DL	.F										6.71%	0/ 14.70	7.41%	7.87%		7.74%	17.65%	6.76%	6 69%	0 130/		7.99%	16.67%	7.08%	6.94%	9.30%		TRANS Rate

APPENDIX 1 NATIONAL TRAINING DATABASE INFORMATION

The facility data was derived from the National Training Database (NTD). The NTD is the official source of reporting for FAA Air Traffic field facility's to record air traffic control training progress from facility EOD through CPC.

The NTD provides the following information:

Option		En Route or Terminal
	Service Area t	o which the employee is assigned
		Eastern En Route and Oceanic Service Area
	CEOSA	Central En Route and Oceanic Service Area
SA	WEOSA	Western En Route and Oceanic Service Area
OA.		Eastern Terminal Service Area
		Central Terminal Service Area
	WTSA	Western Terminal Service Area
117 17 17		
District	The "Terminal	District" within the SA.
ATC Level	The facility pa	y level based on traffic volume and complexity
Facility Type	• Com	CON
Facility ID / Name		ich the employee was hired
		NTD Listing and Combinations
	СТІ	Collegiate Training Initiative Includes "CTI and MARC"
Hire Source	GEN PUBLIC	Those hired under a "General Public" Announcement
	VRA/RMC	Veterans Recruitment Appointment. Former Military Controller includes VRA En Route; VRA Terminal; Retired Military Controller
	Other	Flight Service transfers and Reinstatements

Trainee ID, NTD ID, NDC Employee ID	Trainee ID	NTD Listing and Combinations Unique number in the National Training Database assigned to each developmental when they begin training at a facility. If a person trains at multiple facilities, they will be given more than one Trainee ID. Unique number assigned to each developmental when they are initially entered into the national Training Database. This number remains the same for that developmental even when they transfer to another facility.
	NDC Employee ID	An HR Assigned ID Number
Student Name	Last, First Middle	
FAA EOD	This is the employ	yees, "enter on duty (EOD) date to the FAA. This is day of class at the Academy.

APPENDIX 1 NATIONAL TRAINING DATABASE INFORMATION

	Status Group	Abbreviated Status	Detailed Status
X .	Completed	Completed	Completed
	Unsuccessful	Facility Fail	Employment Terminated Prior to Completion
	En Rouse en alle en	She A sonosi	Reassigned to non ATC, FAA Position
Developmental Status			Training Failure, Pending HR Action
Dovoiopinental Otatus	of the grade and beautiful	Transfer Lower	Reassigned to another 2152 Facility
	None	In Progress	161
	The same of the same	Transfer	ERR
	ed so lenemet menetti	ASTW	Vacancy Announcement
	- 11		Hardship
		Other	Employee Resigned
	THE PART HATTER JOHNSTO	forther in Printer	Employee Retired
	In the present total to	Tour foreign pro-	Employment Terminated-Medical
ATC Level	ATC Level based on t	raffic volume and complexity	auv/Fatilitat
Years to CPC	Years in training at fa	cility if the student attained C	
Second (Current Facility)		to a second facility, facility ID	
Developmental Status	(See above)	1000-300-500-500-500-500-500-500-500-500-	ENTERPRED PARTIE

Hiring Source: Defines the hiring pool in which the controller was hired.

- General Public:
- VRA: Includes DoD, VRA, and RMC hires.
- CTI: CTI School numbers include the previous MARC school
- Other: